cin-na-mon: a popular warm, medium brown spice that comes in the form of stick and powder, regarded as a gift fit for monarchs in ancient Egypt, Greece and Rome.

The Cinnamon greets you with a wide entry and opens up into a practical home for families of all sizes. Uniquely designed for blocks sloping down, this split level design features multiple living areas, an office or guest bedroom and a large kitchen with plenty of storage.

#### **PERFECT FOR**

**Downwards sloping block** 

Knock-down, Rebuild

**ജ്** Big families

F' Entertainers

Growing families

Home office option

Scullery included



### Facades































#### Other compatible facades

Banksia Breeze Chateaux – 30 and 36 only Coastal Crest Elite Hamptons Havanna – 30 and 36 only

Imperial – 30 and 36 only Merlot – 30 and 36 only Newport – 30 and 36 only Nuvo – 30 and 36 only Regal – 30 and 36 only Sovereign – 30 and 36 only Statesman – 30 and 36 only Vibe – 30 and 36 only Vienna – 30 and 36 only Visage – 30 and 36 only Vogue – 30 and 36 only ★

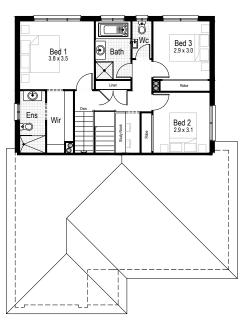


2.5



#### **Lower Ground floor**





**Ground floor** 

First floor



Guest / Bed 4 3.0 x 2.8

Option

**Ground floor** living area 99.91 m<sup>2</sup>



First floor living area 72.11 m<sup>2</sup>



Garage 33.72 m<sup>2</sup>



Alfresco 9.50 m<sup>2</sup>



Porch 2.79 m<sup>2</sup>



Overall width 10.91 m



Overall length 14.87 m



Total area 218.03 m<sup>2</sup>

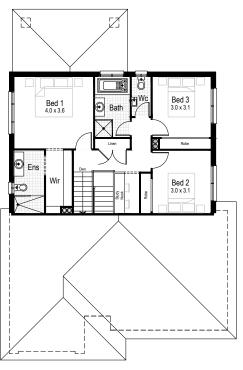
**•** 4

2.5



#### **Lower Ground floor**





**Ground floor** 

First floor



Ground floor living area 112.24 m<sup>2</sup>



First floor living area 77.19 m<sup>2</sup>



**Garage** 33.86 m<sup>2</sup>



Alfresco 11.56 m<sup>2</sup>



**Porch** 2.76 m<sup>2</sup>



Overall width 11.15 m



Overall length 16.77 m



Total area 237.61 m<sup>2</sup>

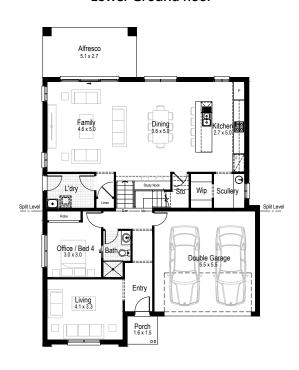


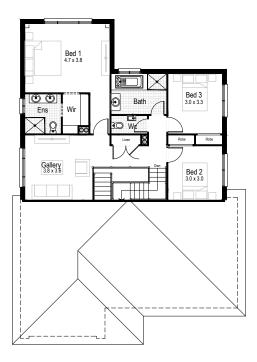
**•=** 4





#### **Lower Ground floor**





**Ground floor** 

First floor



Ground floor living area 127.26 m<sup>2</sup>



First floor living area 97.64 m<sup>2</sup>



**Garage** 34.02 m<sup>2</sup>



Alfresco 14.29 m²



Porch 2.62 m<sup>2</sup>



Overall width 11.99 m



Overall length 17.63 m



**Total area** 275.83 m<sup>2</sup>

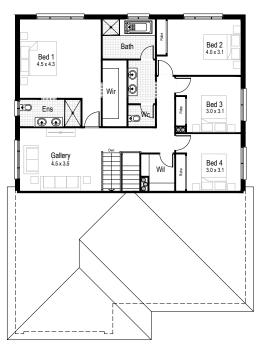
**!=**| 5



₫ 3.5

#### Lower Ground floor





**Ground floor** 

First floor



**Ground floor** living area 158.50 m<sup>2</sup>



First floor living area 125.03 m<sup>2</sup>



Garage 34.73 m<sup>2</sup>



Alfresco 18.00 m<sup>2</sup>



Porch 2.61 m<sup>2</sup>



Overall width 12.71 m



Overall length 17.63 m



Total area 338.87 m<sup>2</sup>



SELECT AN INCLUSIONS PACKAGE TO SUIT YOUR STYLE AND BUDGET



When our team created our range of inclusions packages, we decided to select items that you will need at every stage of your life. That's why our standard inclusions packages include:



Air Conditioning



**Automatic Garage Door** 



Tiled Outdoor Alfresco



Site Costs for Standard Lot\*



Carpet and Tiles Throughout



Westinghouse Stainless Steel Appliances



**Built-in Robes with Mirrored Sliding Doors** 



**PLUS SO MUCH MORE** 



Pick up a brochure or visit hudsonhomes.com.au



#### hudsonhomes.com.au

1300 246 700

Let's be friends







